









# Operational Compliance Report February 2023

Christopher Jenkins
Director of Business Analytics



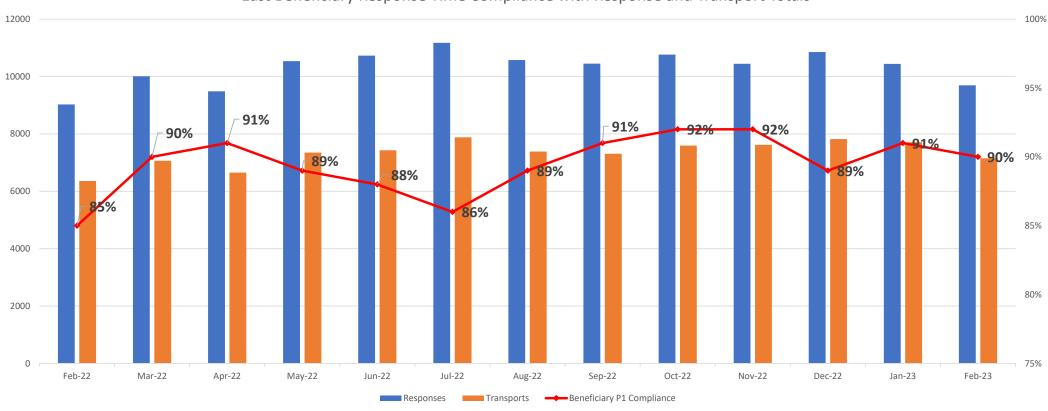
# February 2023 Compliance Summary – Combined

	Priority 1	Priority 2	Priority 3	Priority 4
East Ben. Total	90%	92%	79%	100%
East NB Total	Priority 1&2	74%	100%	N/A
West Ben. Total	84%	96%	82%	81%
West NB Total	73%	93%	78%	N/A



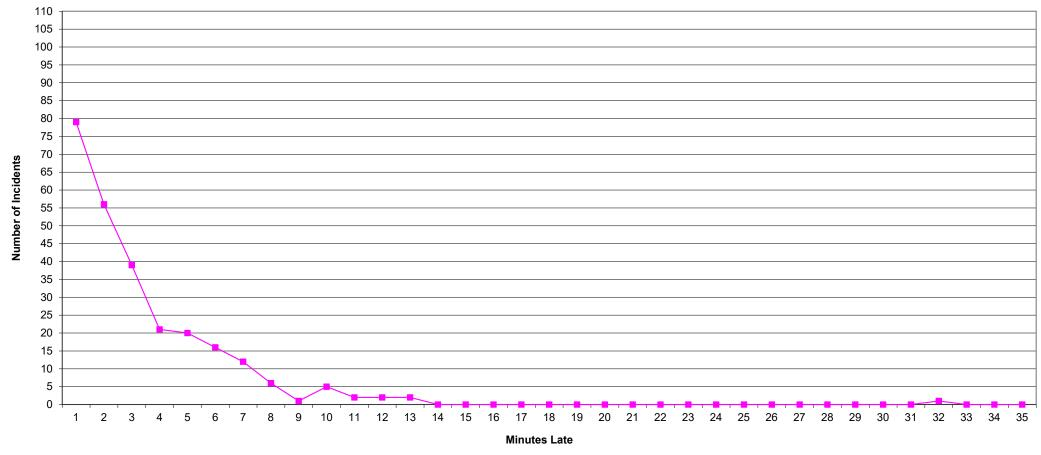
## P1 Compliance Trends – EASTERN DIVISION

East Beneficiary Response Time Compliance with Response and Transport Totals





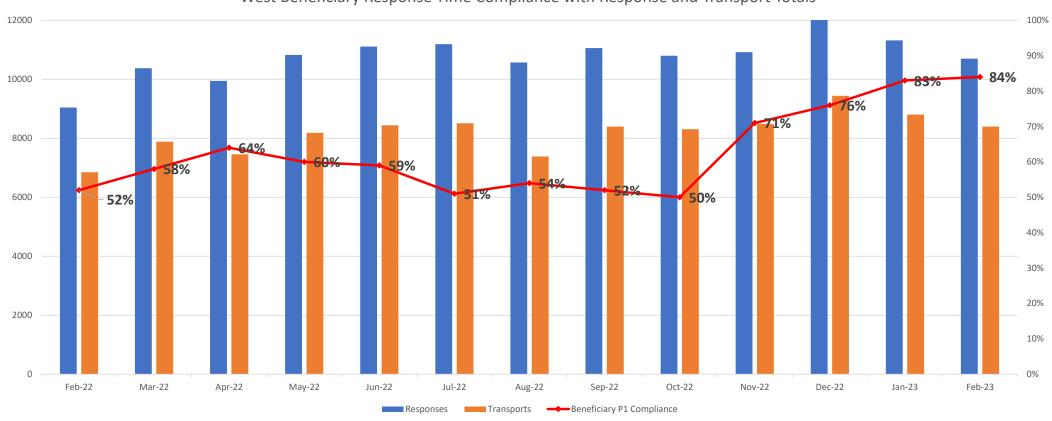
#### Eastern Division Priority 1 Late Calls February 2023





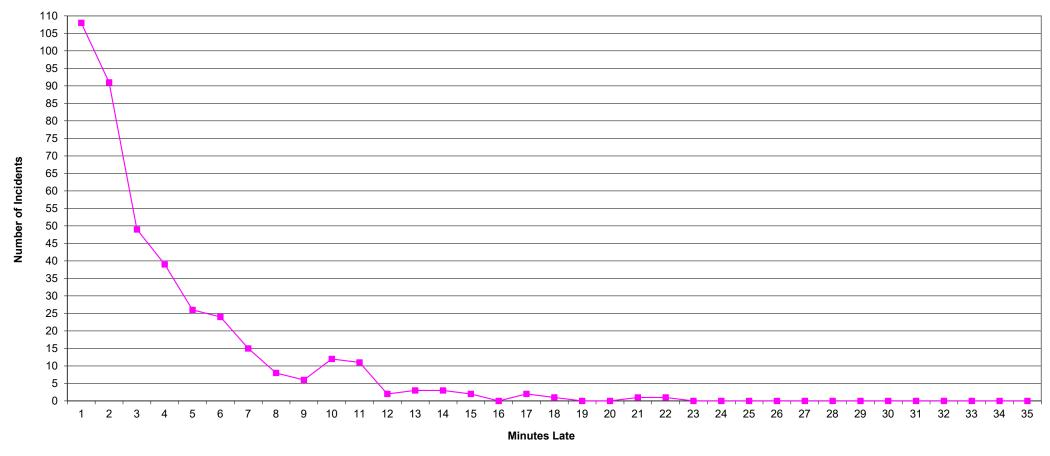
### P1 Compliance Trends – WESTERN DIVISION

West Beneficiary Response Time Compliance with Response and Transport Totals



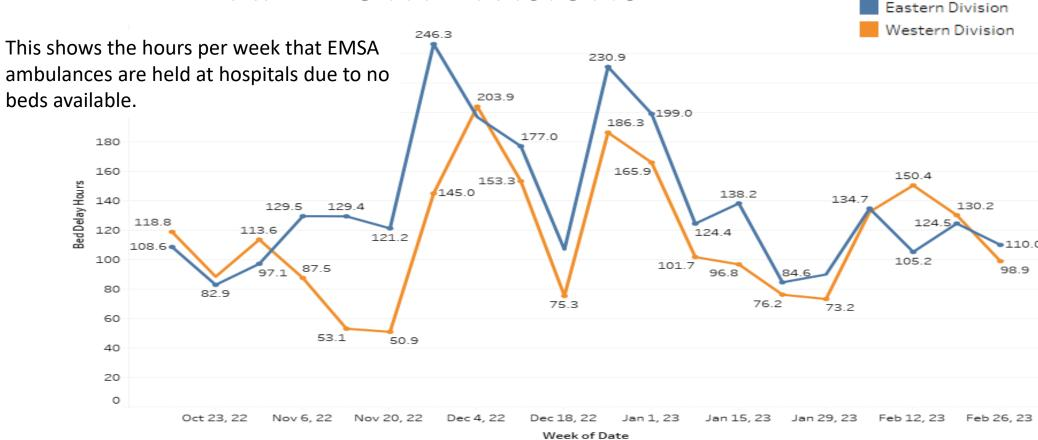


#### Western Division Priority 1 Late Calls February 2023





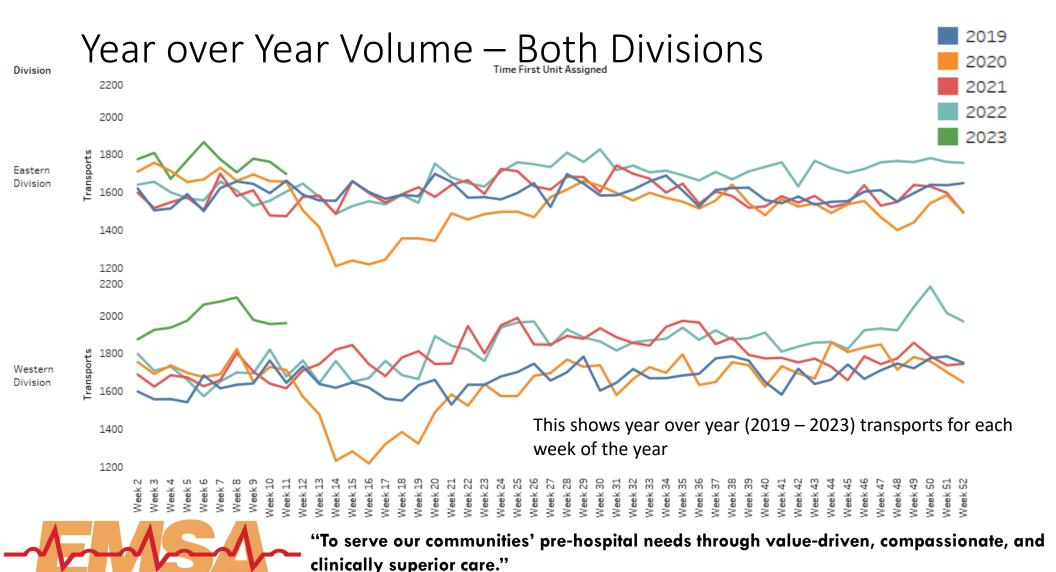
#### BED DELAY - BOTH DIVISIONS





"To serve our communities' pre-hospital needs through value-driven, compassionate, and clinically superior care."

Division





		FT Goal	Full Time	PT	Headcount Percent
EAST	911-EMT	89	117	9	137%
	Communications	23	20	0	87%
	IFT-EMT	16	3	2	25%
	Logistics	22	23	2	109%
	Paramedic	75	62	18	95%
	Total	225	225	31	107%
WEST	911-EMT	98	104	21	117%
	Communications	23	20	1	89%
	IFT-EMT	20	2	2	15%
	Logistics	22	23	5	116%
	Paramedic	80	58	8	78%
	Total	243	207	37	93%
Grand To	otal	468	432	68	100%

<sup>\*\*</sup>Not Including Contract Paramedics