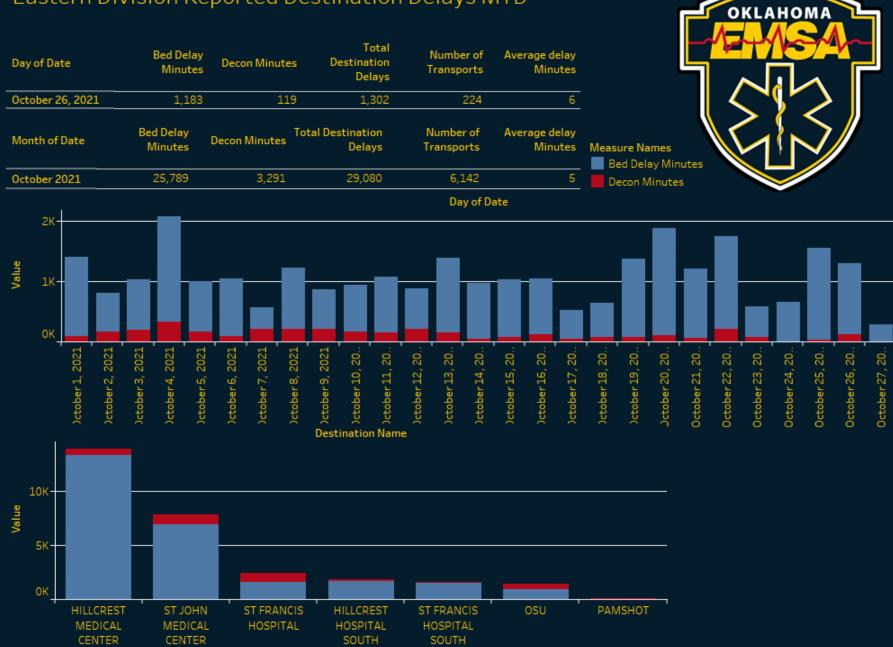
# **President's Commentary**

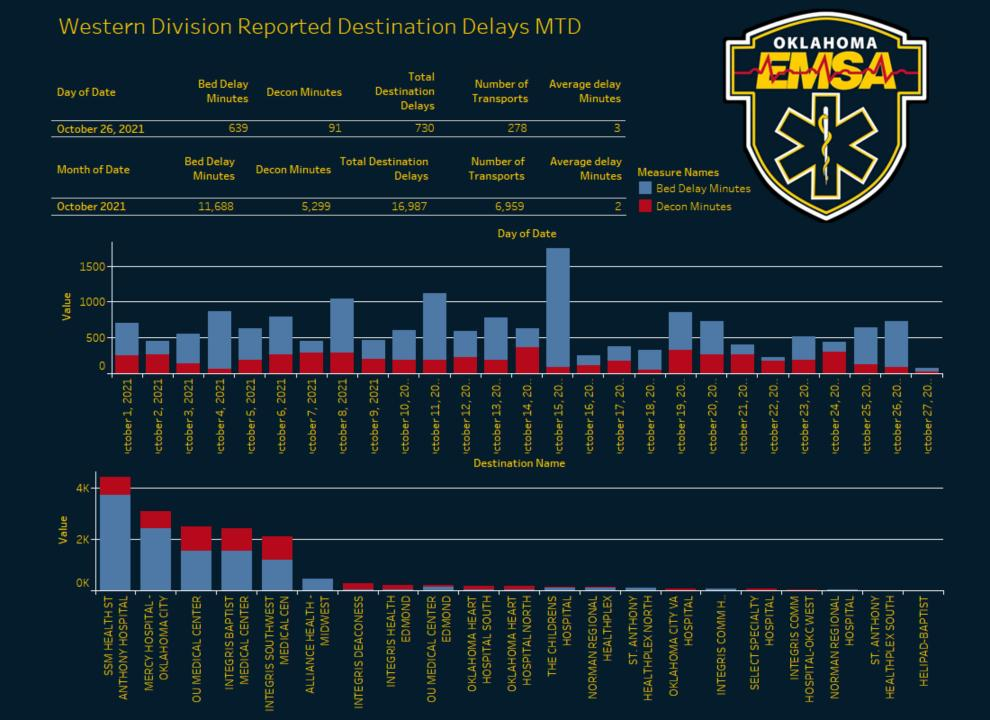
Jim Winham Chief Executive Officer



"To serve our communities' pre-hospital needs through value-driven, compassionate, and clinically superior care."



#### Eastern Division Reported Destination Delays MTD



## COVID-19 Dashboard

Division1	Position Type	Full Time	FT Goal	Percent Staffed	РТ	PRN	LOA	ILO	Acade	FTO		Product ive % St affed
EAST	EMT	90	92	98%	3	8	2	0	6	9	76	82%
	Logistics	22	22	100%	0	0	0	0	0	0	22	100%
	Paramedic	73	89	82%	0	16	0	0	2	7	67	76%
	SSC	13	23	57%	0	2	0	0	1	0	12	53%
	Total	198	226	88%	3	26	2	0	9	16	177	78%
WEST	EMT	87	101	86%	4	11	0	3	8	5	75	74%
	Logistics	21	22	95%	0	2	1	0	0	0	20	92%
	Paramedic	71	113	63%	2	30	3	2	1	2	72	63%
	SSC	16	23	70%	0	2	0	0	0	3	13	58%
-	Total	195	259	75%	6	45	4	5	9	10	180	69%
Grand Total		393	485	81%	9	71	6	5	18	26	357	74%



#### **PPE** Status

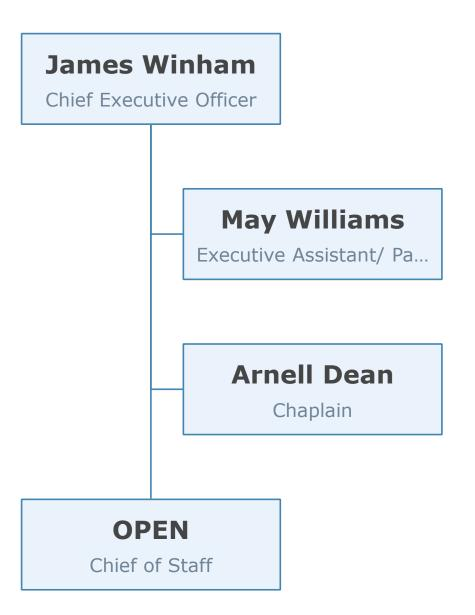
### Team Member Isolation and Quarantine Statistics

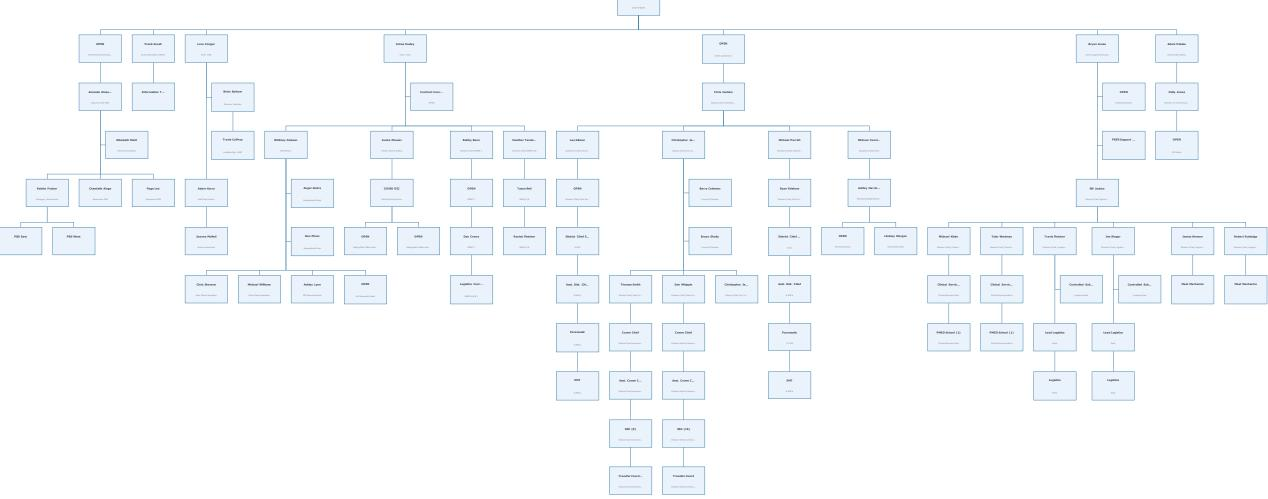
Sheet	PPE/ Equip	Unit	Qty Oh	Burn Rate	DOH			# of team membe			Cumulati ve Covid +		# Quaran I tined
East On	UNIV N95	EA	469	3	156		Position						
Hand	XS N95	EA	1,708	1	1,708	Divisi	on Type						
Amount	S N95	EA	3,384	1	3,384		Type						
Amount	M N95	EA	8,287	3	2,762								
	L N95	EA	7,440	2	3,720	ОКС	Admin	1	42	6	14	1	0
	Surgical Ma	EA	45,410	359	126		EMT	0	77	7	31	0	0
	Gowns/ Suits		9,483	22	431		Fleet	0	1	2	0	0	0
	Face Shield	EA	1,605	1	1,605								
	S Gloves	CS	28	1.42	20		Paramedic	0	84	7	35	0	0
	M Gloves	CS	35	2	18		SSC	0	15	8	6	0	0
	L Gloves	CS	25	2	13			0	1	9	1	0	0
	XL Gloves	CS	3	0.2	15		VST						
	Rain Poncho	EA	480	0.1	4,800	Tulsa	Admin	2	41	5	23	0	1
	M/L N95	EA	920	1	920		EMT	1	76	5	32	0	1
	ResQpods E		236	1.5	157								
	ResQpods S		375	1.5	250		Fleet	0	2	10	1	0	0
West On	UNIV N95	EA	7,112	5	7,116		Paramedic	1	84	10	40	1	0
Hand	XS N95	EA	291	1	302		SSC	1	12	5	4	0	1
Amount	S N95	EA	1,107	2	1,114								
, interaction	M N95	EA	126	3	192	Grand	Total	6	434	7	187	2	3
	L N95	EA	3,604	3	3,780								
	Surgical Ma	EA	13,000	400	1,700								
	Gowns/ Suits		13,680	150	13,770								
	3X Suits	EA	175	0.5	225								
	4X Suits	EA	30	0.5	125								
	Face Shield	EA	920	15	950								
	S Gloves	CS	49	0.75	48								
	M Gloves	CS	63	2	77								
	L Gloves	CS	82	0.5	64								
	XL Gloves	CS	39	0.2	38								
	Rain Poncho	EA	189	1	189								
	3XL Gloves	CS	7	0.1	60								

# Headcount Dashboard



Division1	Position Type	Full Time	FT Goal	Percent Staffed	PT	PRN	LOA	ιιο	Academy	FTO	Productive Headcount	Productive % Staffed
EAST	EMT	90	92	97.83%	3	8	2	0	6	9	76	82.28%
	Logistics	22	22	100.00%	0	0	0	0	0	0	22	100.00%
	Paramedic	73	89	82.02%	0	16	0	0	2	7	67	75.73%
	SSC	13	23	56.52%	0	2	0	0	1	0	12	53.48%
	Total	198	226	87.61%	3	26	2	0	9	16	177	78.50%
WEST	EMT	87	101	86.14%	4	11	0	3	8	5	75	73.91%
	Logistics	21	22	95.45%	0	2	1	0	0	0	20	92.27%
	Paramedic	71	113	62.83%	2	30	3	2	1	2	72	63.27%
	SSC	16	23	69.57%	0	2	0	0	0	3	13	57.83%
	Total	195	259	75.29%	6	45	4	5	9	10	180	69.40%
Grand Total		393	485	81.03%	9	71	6	5	18	26	357	73.64%





OPEN Chief of East

